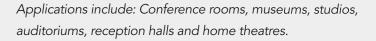

# MONARCH

### **FRAMED SCREEN**

The MONARCH is an affordable solution for applications requiring a high quality fixed framed screen. The extruded aluminum frame is covered in light absorbing Fidelio™ black velvet and is designed with the edges close to the screen to enhance the overall finish and clearly define the image projected. The sturdy snap fastening system ensures a perfectly tensioned surface and an impeccable picture. The MONARCH is available with any Strong | MDI front or rear projection surface.





#### **FEATURES**

- Wall mount
- 3 ½" (83mm) extruded aluminum frame, (total of 6 ½" (165mm) added to height and width)
- ▶ 1 ¼" (32mm) frame depth
- Sturdy snap fastening system

## High quality non-reflective black Fidelio<sup>™</sup> velvet

Maximum image size:

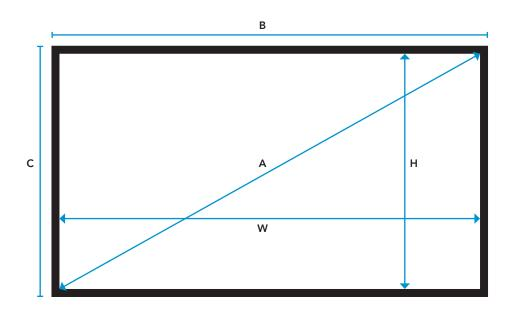
Rear projection: 12' (3.6m) x 12' (3.6m) Front projection: 12' (3.6m) x 25' (7.6m)

#### **OPTIONS**

- ▶ Leg support system
- Casters allow to switch between fixed and mobile
- ▶ Ceiling Suspension
- Available with all Strong | MDI screen surfaces
- ▶ Custom sizes available



Format 16:9		MON106	MON120	MON135	MON150	MON180
Viewing area H × W	in cm	52 × 92 132 × 234	59 × 105 150 × 267	66 × 118 168 × 300	74 × 131 188 × 333	88 × 156 ½ 224 × 398
Α	in / cm	106 / 269	120 / 305	135 / 343	150 / 381	180 / 457
В	in / cm	98 ½ / 250	111 ½ / 283	124 ½ / 316	137 ½ / 349	163 / 414
С	in / cm	58 ½ / 149	65 ½ / 166	72 ½ / 184	80 ½ / 204	94 ½ / 240
Format 16:10		MON94	MON113	MON123	MON137	MON165
Format 16:10  Viewing area H × W	in cm	MON94 50 × 80 127 × 203	MON113 60 × 96 152 × 244	MON123 65 ¼ × 104 ¼ 166 × 265	MON137  72 ½ × 116 184 × 295	MON165 87 ½ × 140 222 × 355
		50 × 80	60 × 96	65 ¼ × 104 ¼	72 ½ × 116	87 ½ × 140
Viewing area H × W	cm	50 × 80 127 × 203	60 × 96 152 × 244	65 ¼ × 104 ¼ 166 × 265	72 ½ × 116 184 × 295	87 ½ × 140 222 × 355



1 1/4" (32mm) H

FRONT VIEW SIDE VIEW

